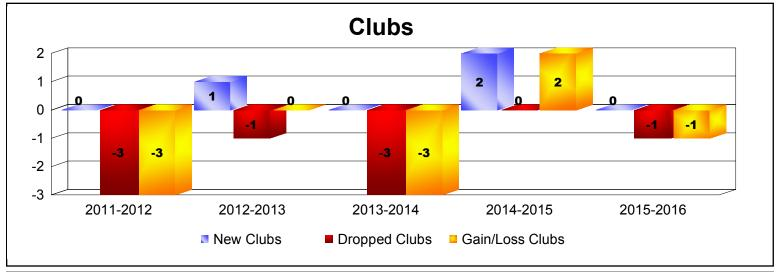
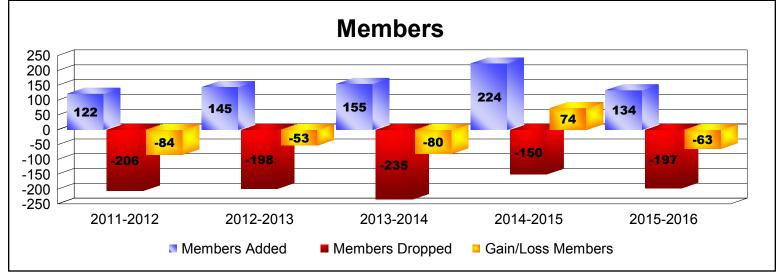
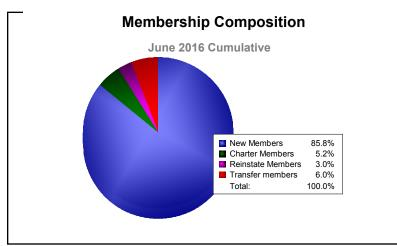
District 4 C6

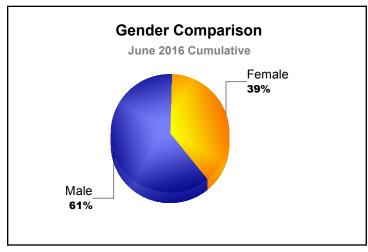
As of June 2016 Cumulative

Year	New Clubs	Dropped Clubs	Gain/ Loss Clubs	New Members	Charter Members	Reinstate Members	Transfer Members	Total Member Added	Total Members Dropped	Gain/ Loss Members
2011-2012	0	-3	-3	110	0	5	7	122	-206	-84
2012-2013	1	-1	0	100	22	6	17	145	-198	-53
2013-2014	0	-3	-3	111	2	14	28	155	-235	-80
2014-2015	2	0	2	128	62	25	9	224	-150	74
2015-2016	0	-1	-1	115	7	4	8	134	-197	-63
Average	1	-2	-1	113	19	11	14	156	-197	-41









MBR0065 Page 1 of 1 9/15/2016 10:41:01AM